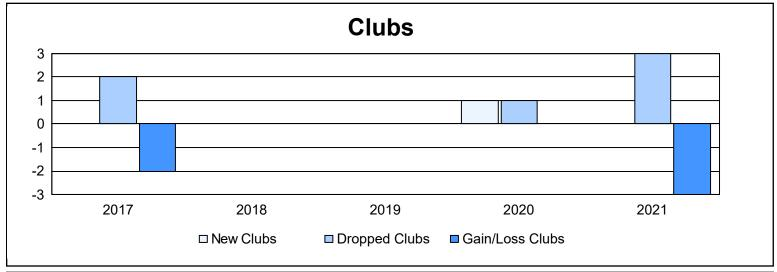
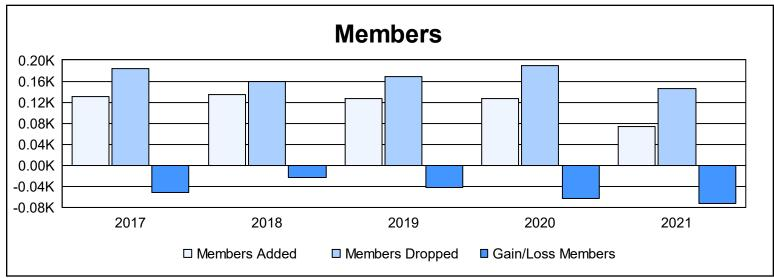
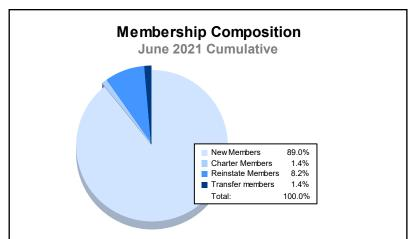
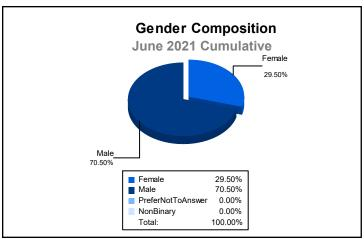
District 10 As of June 2021 Cumulative

Year	New Clubs	Dropped Clubs	Gain/ Loss Clubs	New Members	Charter Members	Reinstate Members	Transfer Members	Total Member Added	Total Members Dropped	Gain/ Loss Members
2016-2017	0	2	-2	122	0	6	3	131	183	-52
2017-2018	0	0	0	125	3	5	2	135	159	-24
2018-2019	0	0	0	96	0	26	4	126	169	-43
2019-2020	1	1	0	88	22	6	10	126	189	-63
2020-2021	0	3	-3	65	1	6	1	73	146	-73
Average	0	1	-1	99	5	10	4	118	169	-51









MBR0065 Page 2 of 2 10/7/2021 5:21:55AM